

Long Term Trends

DJS Southern Region:

Anne Arundel County

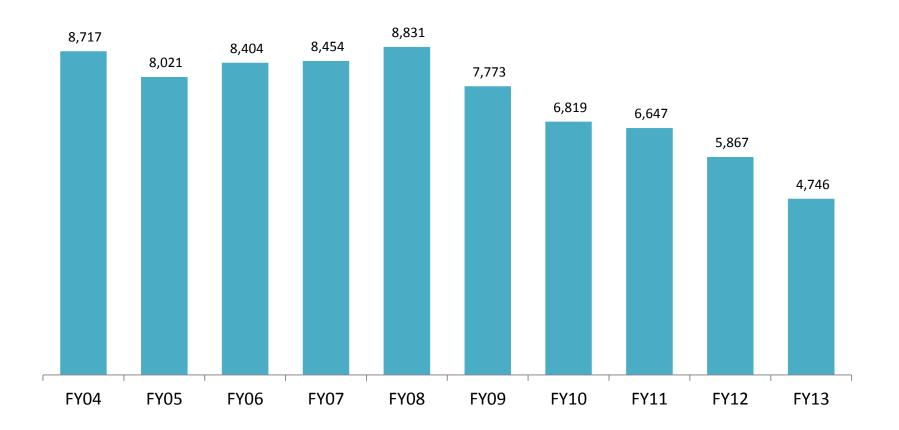
Calvert County

Charles County

Saint Mary's County

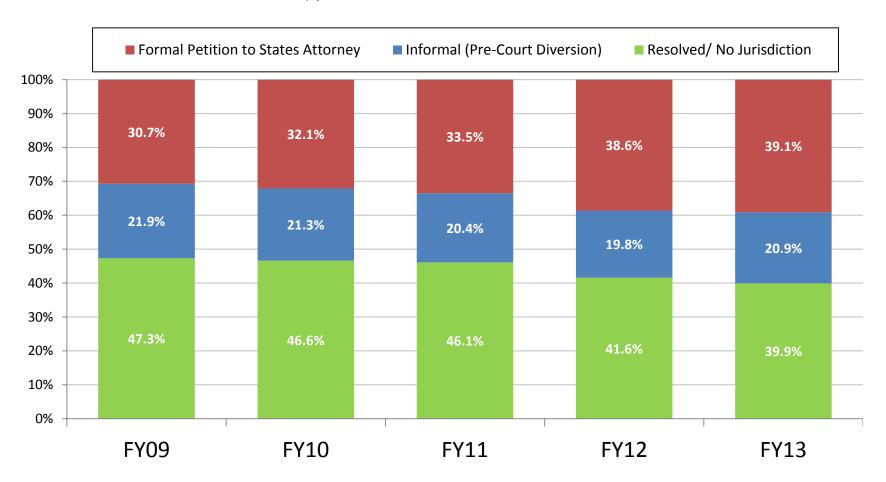
Southern Region Juvenile Complaints Have Declined Significantly Over Ten Years

- Complaints Referred To DJS Southern Region Intake Declined 46% in Ten Years, and 39% just since FY2009
- Statewide Complaints Declined 48% over ten years and 43% since FY2009



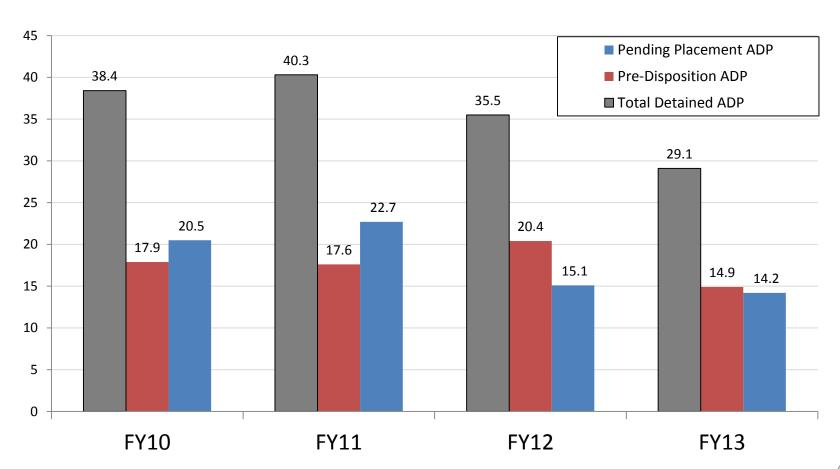
The Proportion of Southern Region Complaints Referred to Court Has Increased

- 39.1% of Southern Region complaints were referred to court by DJS Intake in FY13, 8.4% more than in FY09 Statewide 52% were referred to court, up 10% since FY09
- 20.9% of Southern Region complaints were diverted to informal DJS pre-court case, down 1% since FY09
 Statewide 17.8% were diverted, up just 0.2% since FY09



Southern Region Detention Population Has Declined Slightly Since FY2010

- Overall daily population in detention declined 24% in four years, to 29.1 in FY13
 Statewide Population Declined 16% over the same period
- Southern Region Pre-Disposition Detention ADP declined 17% between FY10 and FY13, and youth in detention pending committed placement declined 31%



Southern Region Committed Youth Population Has Increased Since FY2010

- Overall daily population of Southern Region youth committed by the juvenile court to out of home placement rose 24%, from 131 in FY2010 to 163 in FY2013.
- Statewide committed average committed population declined 2% over the same period.

