

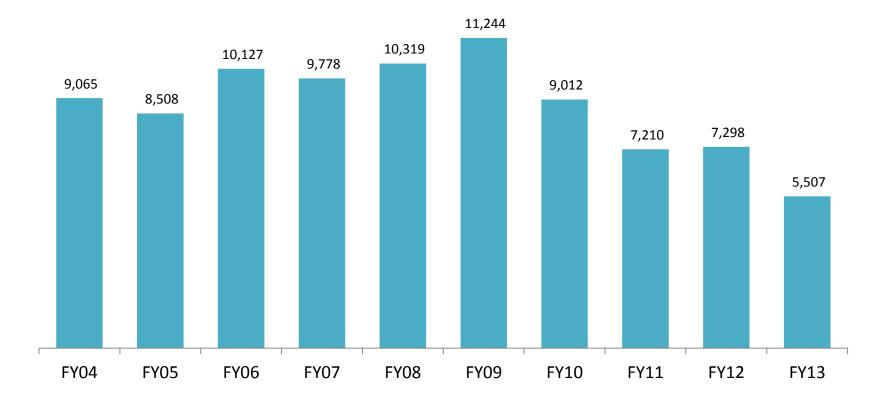
Successful Youth • Strong Leaders • Safer Communities

Long Term Trends

DJS Metro Region: Montgomery County Prince George's County

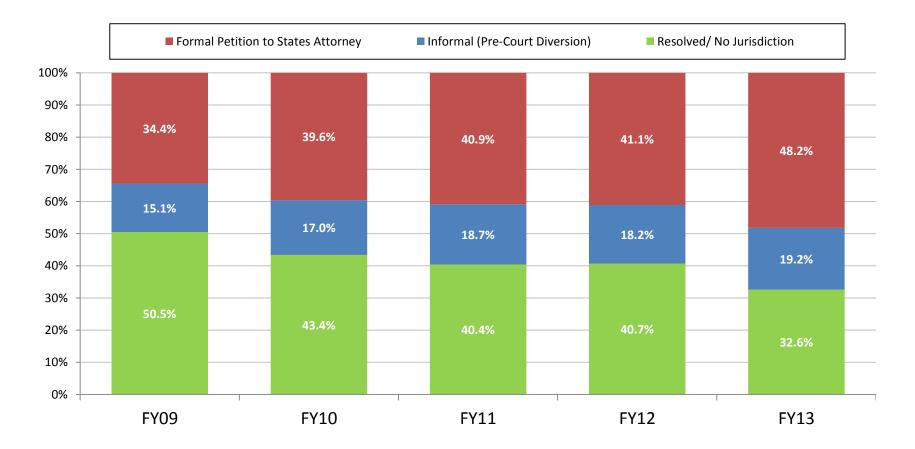
Metro Region Juvenile Complaints Have Declined Over Ten Years

- Metro Region Complaints Referred To DJS Intake Declined 51% Over Five Years (FY09 FY13) Statewide Complaints Declined 46% over the same period
- Metro Region Complaints had increased significantly between FY04 and FY09



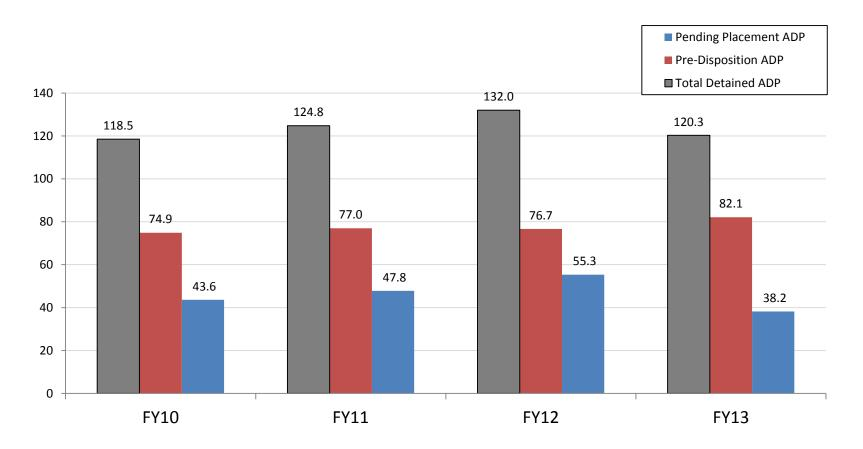
The Proportion of Metro Region Complaints Referred to Court Has Increased

- 48.2% of Metro Region complaints were referred to court by DJS Intake in FY13, 13.8% more than in FY09 Statewide 52% were referred to court, up 10% since FY09
- 19.2% of Metro Region complaints were diverted to an informal DJS pre-court case, 4.1% more than FY09 Statewide 17.8% were diverted, up just 0.2% since FY09



Metro Region Detention Population Has Declined Significantly Since FY2010

- Overall Metro population in detention increased 1.5% in four years, to 120 in FY13 Statewide Detained Population Declined 16% over the same period
- Metro Region Pre-Disposition Detention ADP increased 10% between FY10 and FY13, and youth in detention pending committed placement declined 12%



Metro Region Committed Youth Population Has Increased Since FY2010

- Overall daily population of Metro Region youth committed by the juvenile court to out of home placement rose 24% from 212 in FY2010 to 262 in FY2013.
- Statewide committed average committed population declined just 2% over the same period.

