

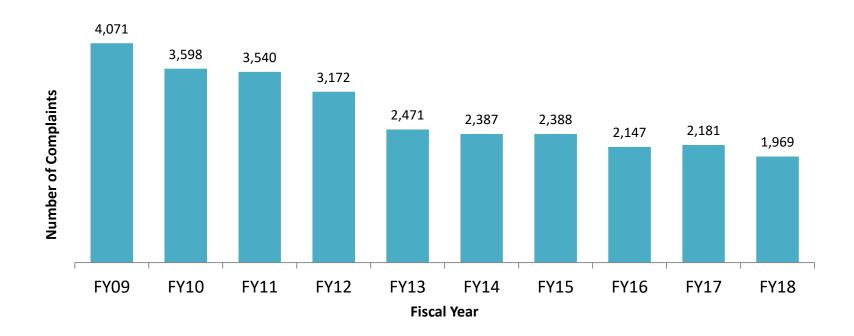
Western Region Juvenile Services Long Term Trends:

Counties of Allegany, Frederick, Garrett and Washington

DJS Office of Research and Evaluation, January 2019

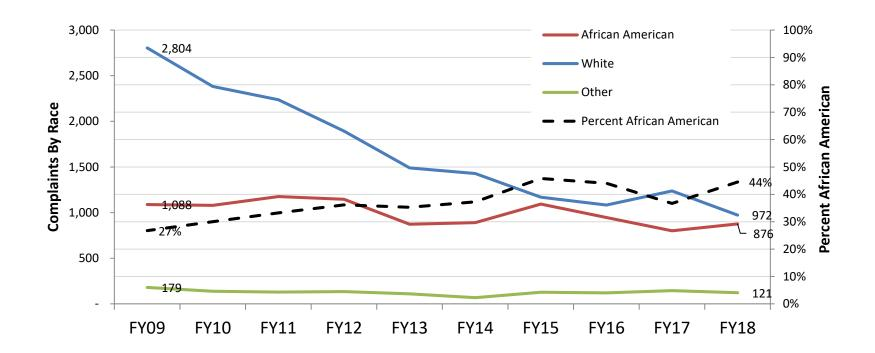
Western Region Juvenile Complaints Have Declined Significantly

- Western Region complaints referred to DJS Intake declined 51.6% in ten years.
- Statewide complaints declined 59.4% over the same period.



Juvenile Complaints in Western Region Have Declined for All Race/Ethnicities Since FY09

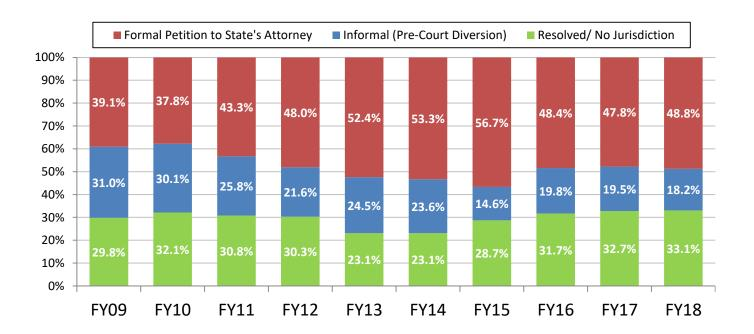
- Complaints for Western Region African American youth declined 19.5%, and increased 65.3% for white youth.
- African American youth comprise 44.5% of complaints.
- African American youth comprise 10.5% of the general population.



Prepared by: Office of Research and Evaluation Data Source: DJS ASSIST

The Percent of Cases Referred to Juvenile Court by Western Region has Declined Over the Past Two Years

- 48.8% of Western Region complaints were referred to court by DJS Intake in FY18, 9.7% percentage point less than in FY09. Statewide 45.0% were referred to court.
- 18.2% of Western Region complaints were diverted to an informal DJS pre-court case. Statewide 15.2% were diverted.

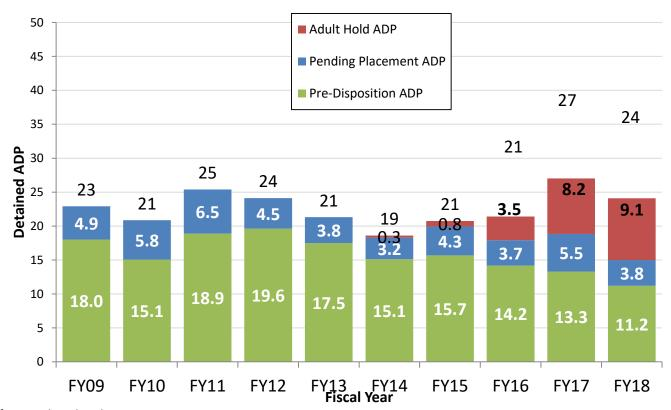


Prepared by: Office of Research and Evaluation

Data Source: DJS ASSIST

Western Region Detention Population Has Slightly Declined

- Western Region daily population in DJS detention increased 38% in ten years, to 24 in FY18. The statewide detention population declined 4% over the same period.
- Cases detained for the Adult Court now make up 37.9% of the DJS detained population in Western Region.

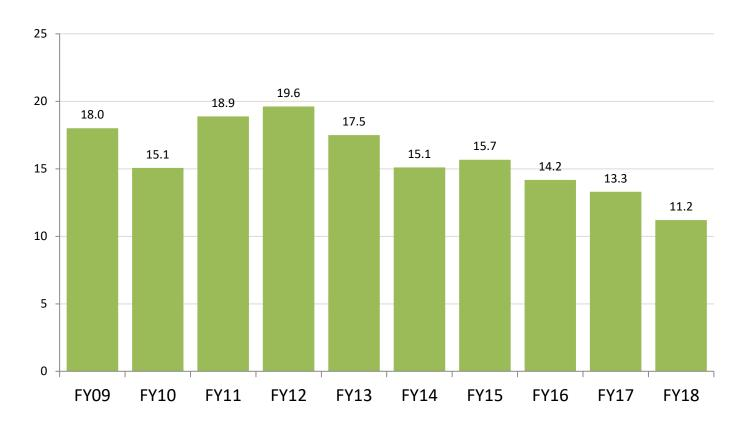


Prepared by: Office of Research and Evaluation

Data Source: DJS ASSIST

Western Region Youth Population In Detention Pre-Disposition Has Declined Significantly

• The Western Region juvenile pre-dispositional detained population declined 37.8% in ten years to 11.2 youth in FY 2018.



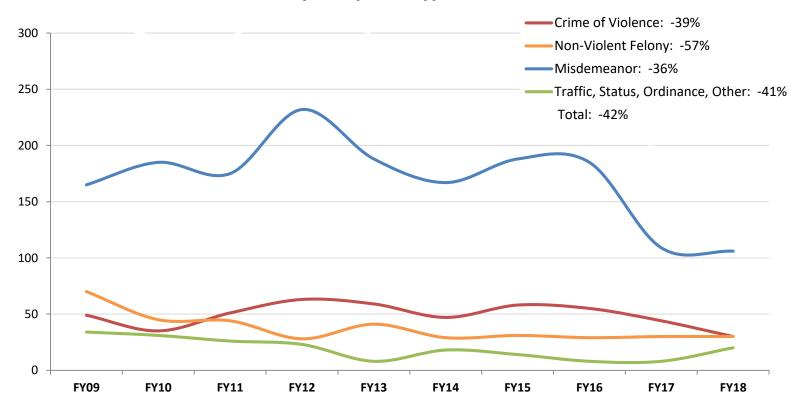
Prepared by: Office of Research and Evaluation

Data Source: DJS ASSIST

Western Region Pre-Disposition Detention Placements Have Decreased for Most Complaint Types

- Youth detained pending disposition for misdemeanors has decreased 36% over ten years.
- Youth detained pending disposition for crimes of violence has decreased 39% over ten years.

Pre-D Detention Admissions by Complaint Type, FY09 - FY18



Crimes of Violence Make Up an Increasing Proportion of Detention Placement Offenses

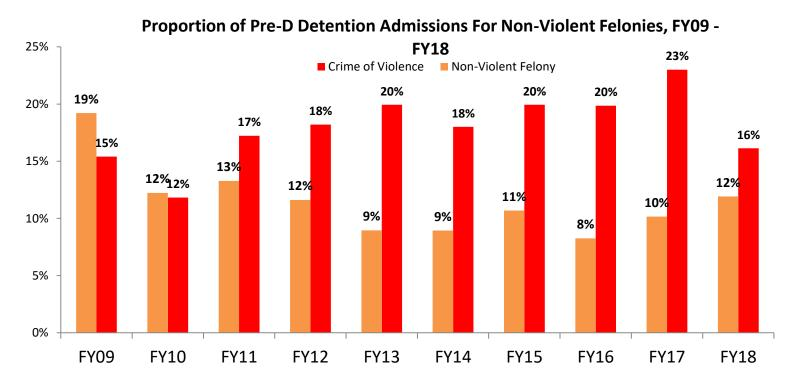
 The proportion of youth detained pre-disposition for Crimes of Violence complaints has increased 1 percentage points over ten years.

Proportion of Pre-D Detention Admissions For Crimes of Violence, FY09 - FY18



Detention Placement for Non-Violent Felonies are Declining

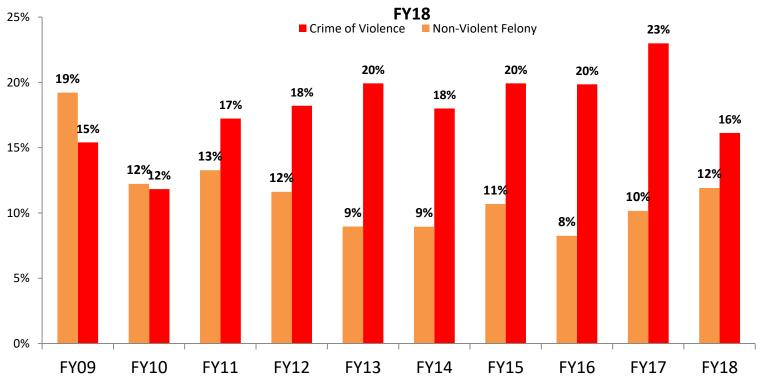
- The proportion of youth detained pre-disposition for Non-Violent Felony complaints has decreased 1 percentage points over ten years.
- The detained population is increasingly comprised of youth with violent crimes complaints.



Western Region Pre-D Detention Population

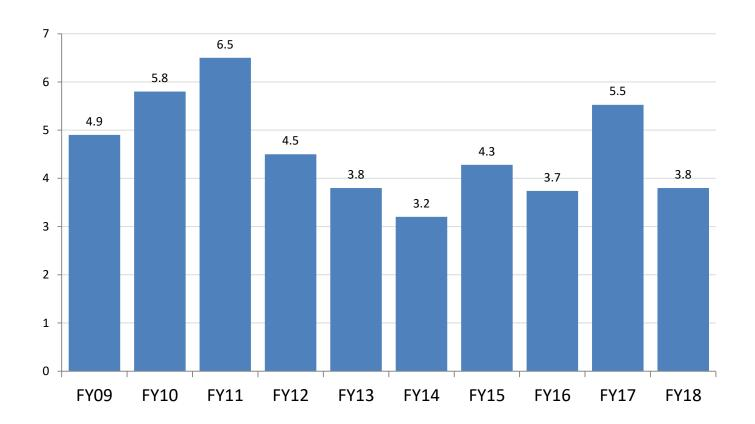
- Youth detained pre-disposition for Crimes of Violence has decreased 7% from FY17 through FY18.
- Pre-disposition for non-violent felonies increased from 8% in FY16 through FY18 to 12%.





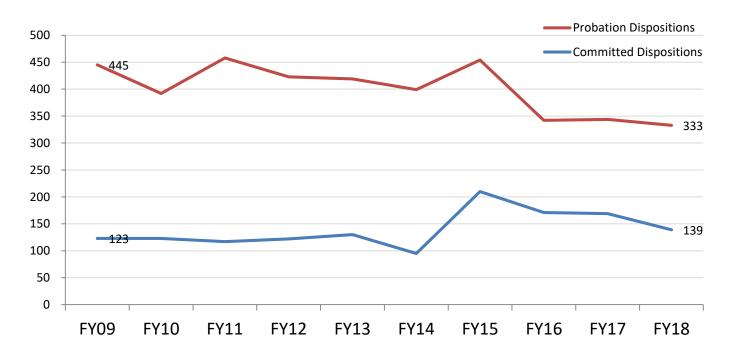
Western Region Youth In Detention Pending a Committed Placement Has Declined

• Juvenile court pending placement population increased 1.1% in ten years to 3.8 youth in FY 2018.



Juvenile Probation and Commitment Orders Have Declined

- Western Region Juvenile probation orders declined 25.1% in ten years. Statewide probation orders declined 54.2% over the same period.
- Western Region juvenile commitments increased 15.4% in ten years. Statewide commitments declined 34.0% over the same period.



Average Committed Out of Home Population Has Declined Significantly in the Western Region

- The overall daily population of Western Region youth committed by the juvenile court to out of home placement declined 55.2% over ten years, from 90.9 in FY09 to 40.7 in FY18.
- Statewide average committed population increased to 54.2% over the same period.



Prepared by: Office of Research and Evaluation

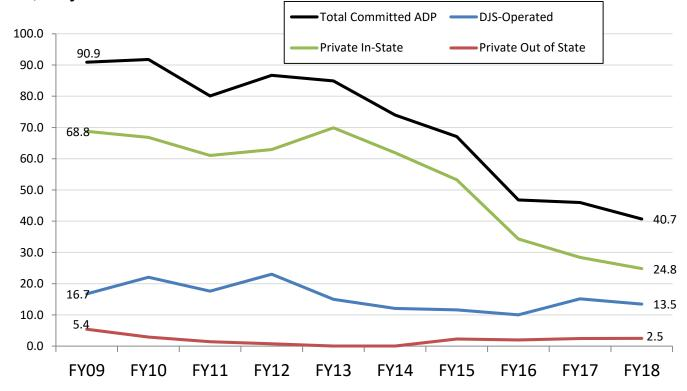
Data Source: DJS ASSIST

13

Western Region Committed Youth Population Has Declined

- Overall committed out-of-home population has declined 55.2% from 90.9 in FY09 to 40.7 in FY18.
- DJS-Operated ADP decreased 19.1%, and Private In-State has declined 63.9% since FY09.

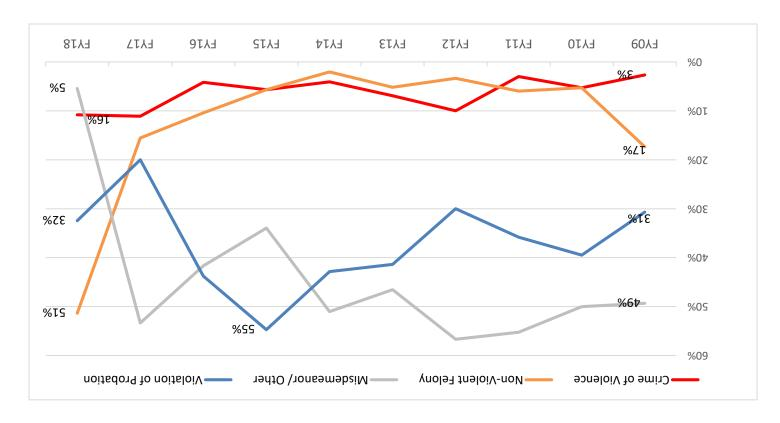
 Out of State committed average population declined from the high of 5 youth in FY09, to just 2 in FY18.



Prepared by: Office of Research and Evaluation Data Source: DJS ASSIST

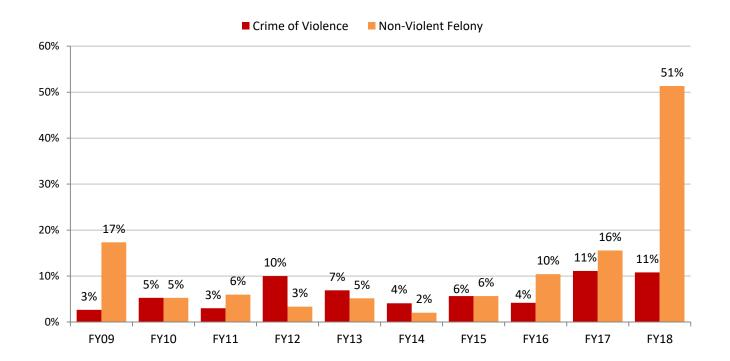
The Rate of Juveniles Committed for Low-Level Declined

- The proportion of new commitments for misdemeanor has decreased from 49% percentage points in FY 2009 to 5% percentage points in FY 18 and other low-level
- offenses increased over ten years. The proportion of new commitments for violations of probation had peaked at 55% percentage points in FY 15, and begun to decline over few last years.



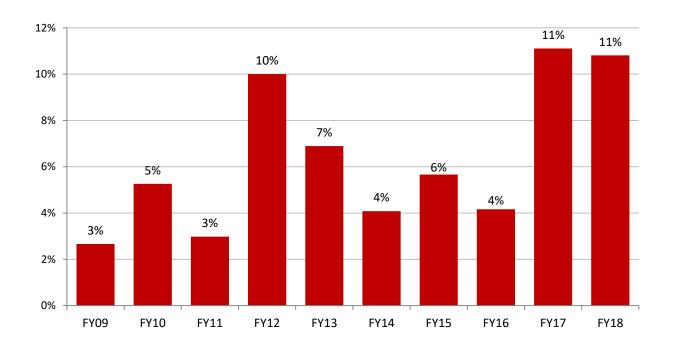
The Rate of Juveniles Committed for Crimes of Violence has Decreased in the Western Region

- Crimes of Violence make up less than 11% of new commitments in FY 2018.
- The rate of juveniles committed for Non-Violent Felonies increased 35% in the last year.



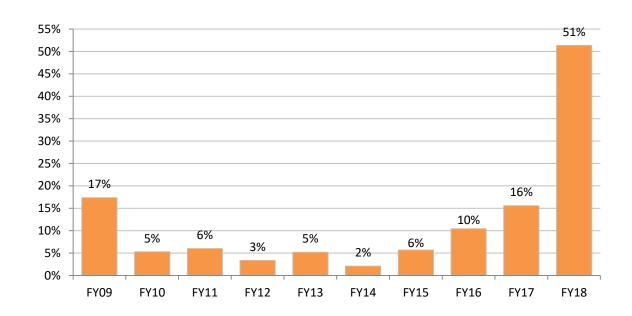
The Rate of Juveniles Committed for Crimes of Violence has remain stable in the Western Region

• Crimes of Violence make up 11% of new commitments in FY 2018 in the Western Region.



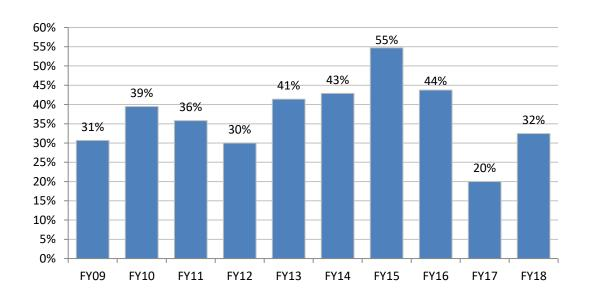
The Rate of Juveniles Committed for Non-Violent Felonies has Increased in Western Region

• Non-violent felonies has increased 49 percentage point since FY2014 from 2% to 51% in FY2018.



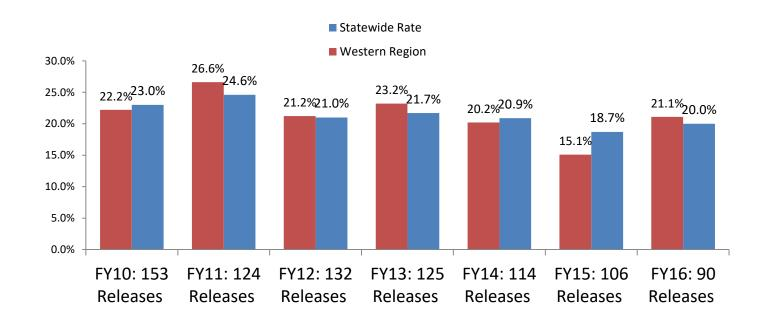
The Rate of Juveniles Committed for Violations of Probation has Declined in the Western Region

 After increasing 24 percentage points from FY 2009 through FY 2015, the rate of new commitments for Violations of Probation has decreased 23 percentage points to 32% in FY 2018.



Recidivism Rates for Western Region DJS Committed Youth Have Declined in Recent Years

- 21.1% of Western Region youth released from committed placement in FY16 had a new offense within a year that resulted in a delinquent adjudication or criminal conviction, an increase of 6 percentage points from FY15.
- The Statewide rate was 20.0% in FY16, down 1.3 points from FY15.



Recidivism Rates for Western Region DJS Probation Youth Have Increased in The Past Year

- 15.0% of Western Region youth placed on probation for the first time in FY16 had a new offense within a year that resulted in a delinquent adjudication or criminal conviction, a decrease of 7.2 percentage points from FY15.
- The Statewide rate was 16.5% in FY16, down 1.7 percentage points from FY15.

