

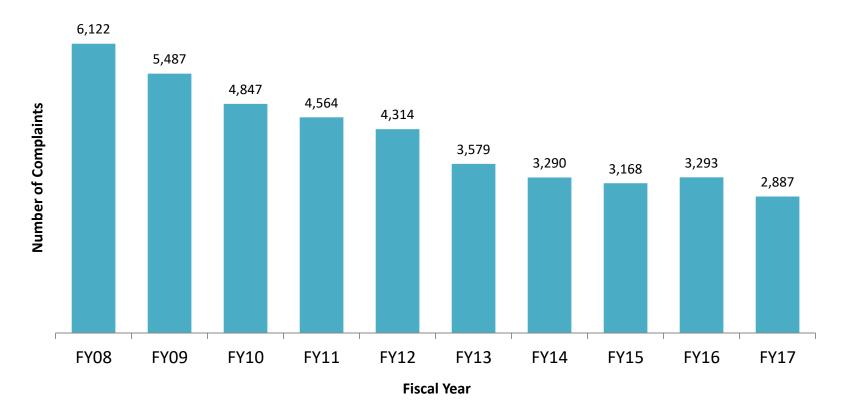
Successful Youth . Strong Leaders . Safer Communities

Eastern Region Juvenile Services Long Term Trends: Counties of Caroline, Cecil, Dorchester, Kent, Queen Anne's, Somerset, Talbot, Wicomico, and Worcester

DJS Office of Research and Evaluation, January 2018

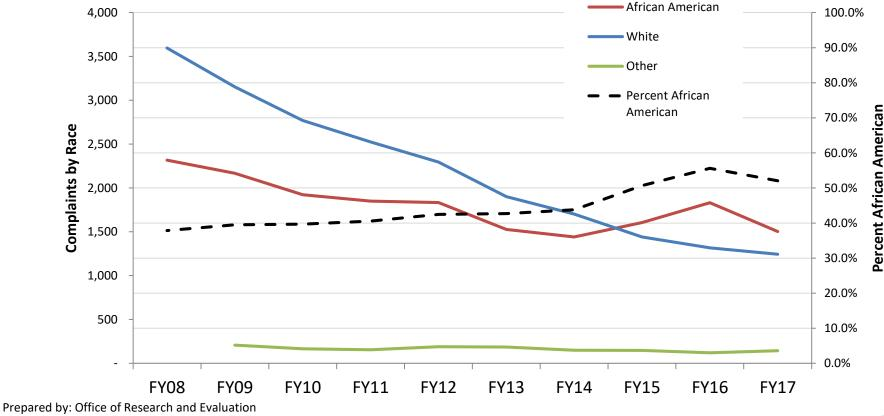
Eastern Region Juvenile Complaints Have Declined Significantly

- Eastern Region complaints referred to DJS Intake declined 52.8% in ten years.
- Statewide complaints declined 57.9% over the same period.



Juvenile Complaints in Eastern Region Have Declined for All Race/Ethnicities

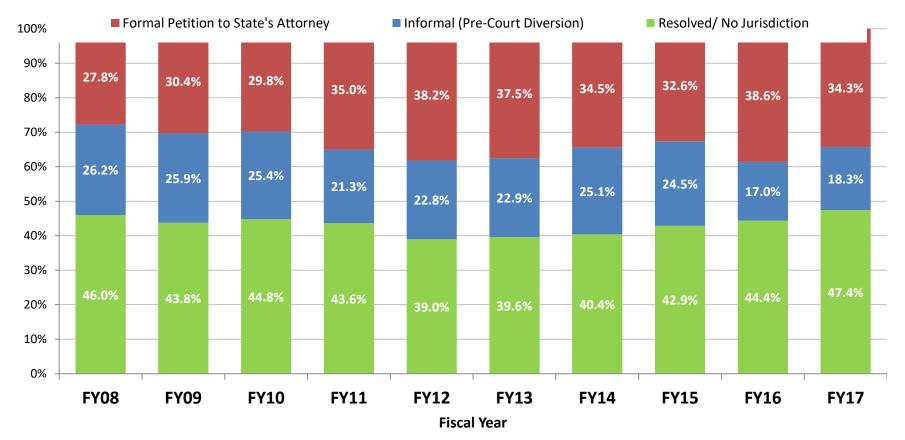
- Complaints for Eastern Region African American youth declined 35.2%, and declined 65.4% for white youth.
- African American youth comprise 52.1% of complaints.
- African American youth comprise 19.0% of the general population.



Data Source: DJS ASSIST

Percent of Cases Referred to Juvenile Court by Eastern Region has Increased Over the Past Two Years

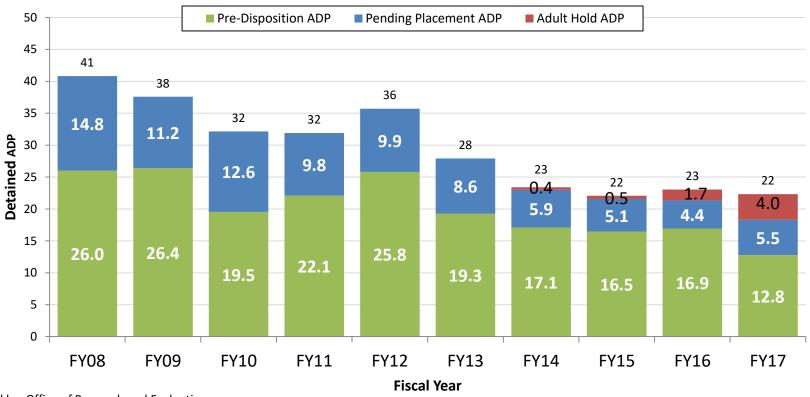
- 34.3% of Eastern Region complaints were referred to court by DJS Intake in FY17, 6.5% less than in FY07. Statewide 46.7% were referred to court.
- 18.3% of Eastern Region complaints were diverted to an informal DJS pre-court case. Statewide 14.6% were diverted.



Prepared by: Office of Research and Evaluation Data Source: DJS ASSIST

Eastern Region Detention Population Has Declined Significantly

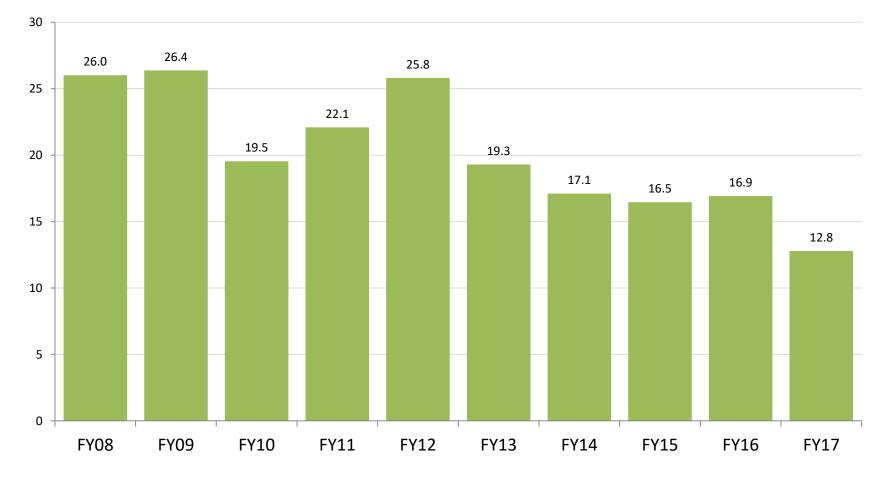
- Eastern Region daily population in DJS detention declined 46.3% in ten years, to 22 in FY17. The statewide detention population declined 27.7% over the same period.
- Cases detained for the Adult Court now make up 18.2% of the DJS detained population in Eastern Region.



Prepared by: Office of Research and Evaluation Data Source: DJS ASSIST

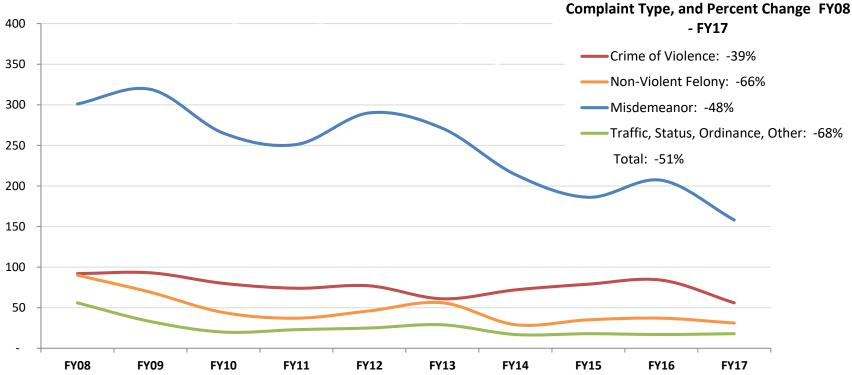
Eastern Region Youth Population In Detention Pre-Disposition Has Declined Significantly

• The Eastern Region juvenile pre-dispositional detained population declined 50.8% in ten years to 12.8 youth in FY 2017.



Eastern Region Pre-Disposition Detention Placements Have Decreased for All Complaint Types

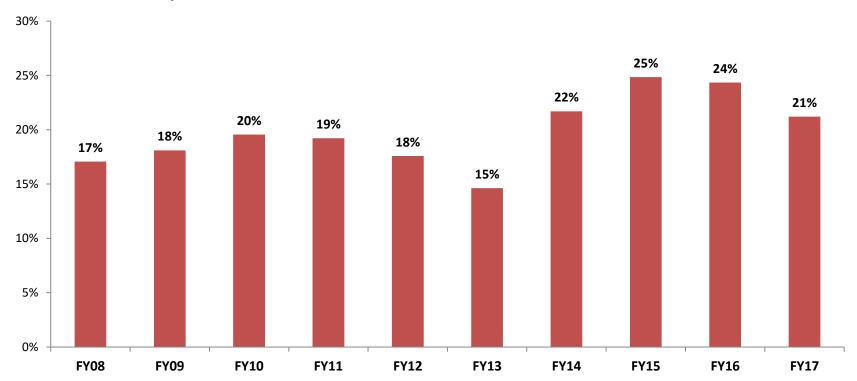
- Youth detained pending disposition for misdemeanors has decreased 48% over ten years.
- Youth detained pending disposition for crimes of violence has decreased 39% over ten years.



Pre-D Detention Admissions by Complaint Type, FY08 - FY17

Crimes of Violence Make Up an Increasing Proportion of Detention Placement Offenses

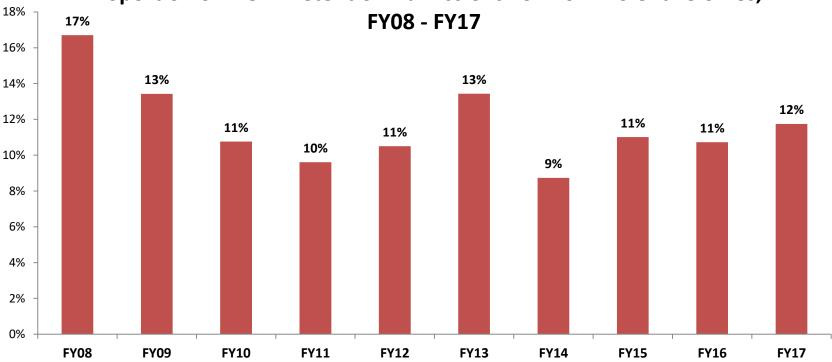
- The proportion of youth detained pre-disposition for Crimes of Violence complaints has increased 4 percentage points over ten years.
- The detained population is increasingly comprised of youth with violent crimes complaints.



Proportion of Pre-D Detention Admissions For Crimes of Violence, FY08 - FY17

Detention Placements for Non-Violent Felonies are Increasing

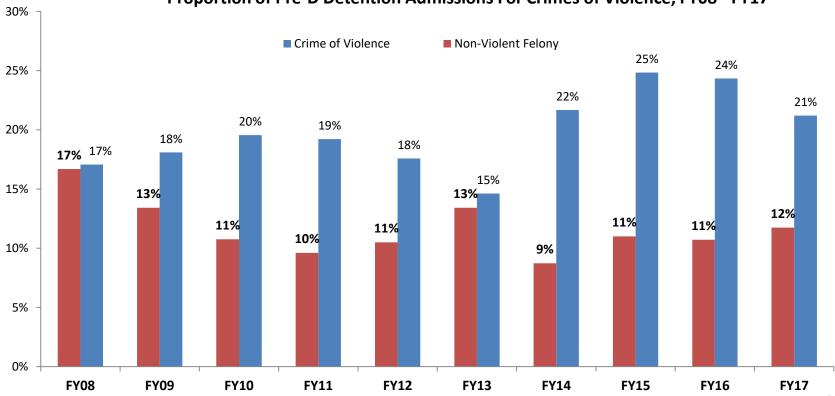
- The proportion of youth detained pre-disposition for Non-Violent Felony complaints has decreased 5 percentage points over ten years.
- The detained population is increasingly comprised of youth with violent crimes ۰ complaints.



Proportion of Pre-D Detention Admissions For Non-Violent Felonies,

Eastern Region Pre-D Detention Population

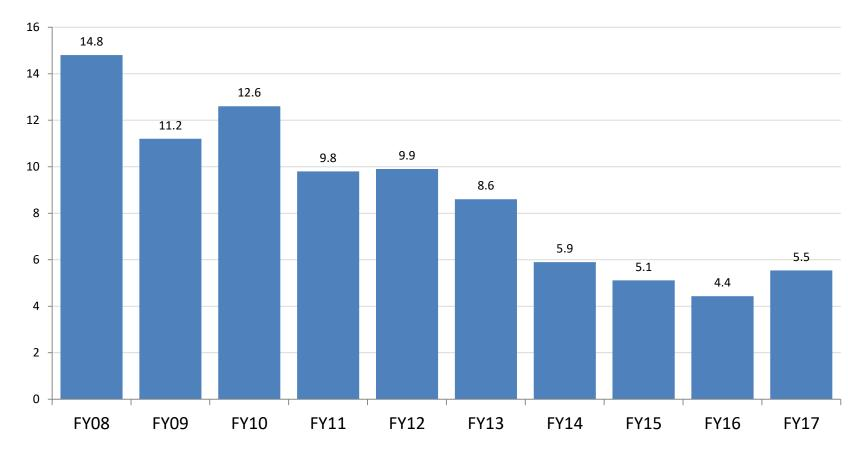
- Youth detained pre-disposition for Crimes of Violence increased 8% through FY15, then decreased 4% in FY17.
- Pre-disposition for non-violent felonies decreased slightly over ten years.



Proportion of Pre-D Detention Admissions For Crimes of Violence, FY08 - FY17

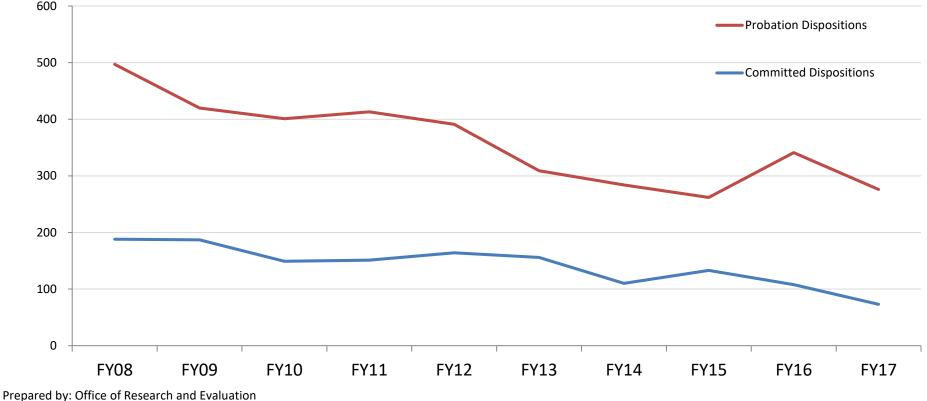
Eastern Region Youth In Detention Pending a Committed Placement Has Declined

• Juvenile court pending placement population declined 62.8% in ten years to 5.5 youth in FY 2017.



Juvenile Probation and Commitment Orders Have Declined

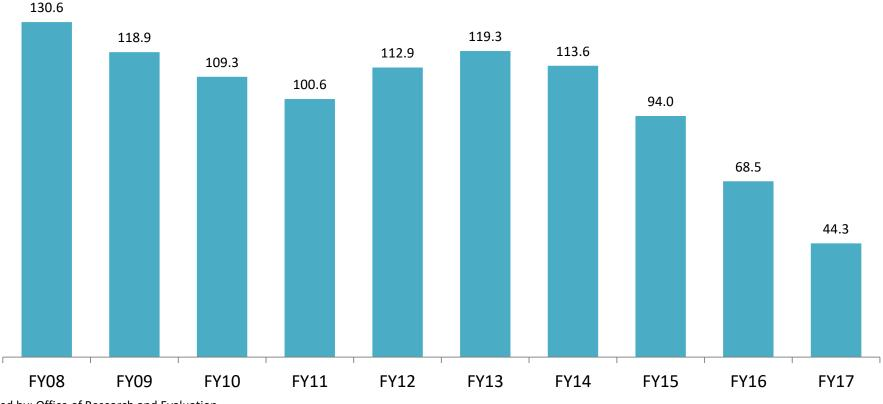
- Eastern Region Juvenile probation orders declined 44.4% in ten years. Statewide probation orders declined 54.2% over the same period.
- Eastern Region juvenile commitments declined 61.2% in ten years. Statewide commitments declined 34.0% over the same period.



Data Source: DJS ASSIST

Average Committed Out of Home Population Has Declined Significantly in the Eastern Region

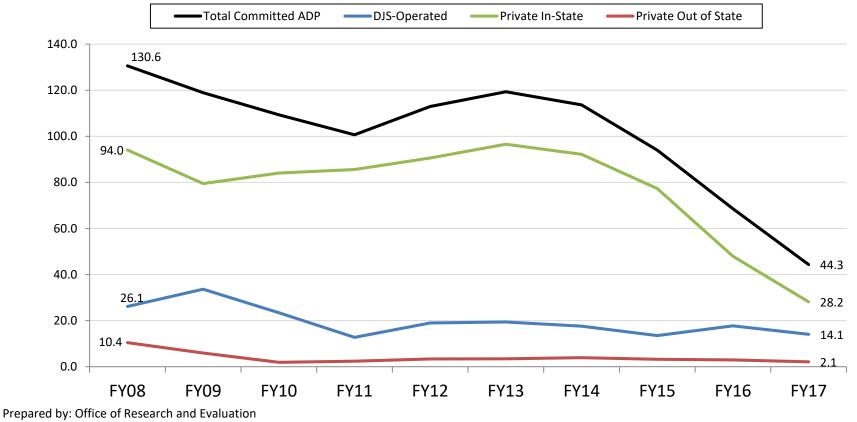
- The overall daily population of Eastern Region youth committed by the juvenile court to out of home placement declined 66.1% over ten years, from 130.6 in FY08 to 44.3 in FY17.
- Statewide average committed population declined 50.9% over the same period.



Prepared by: Office of Research and Evaluation Data Source: DJS ASSIST

Eastern Region Committed Youth Population Has Declined for All Facility Types

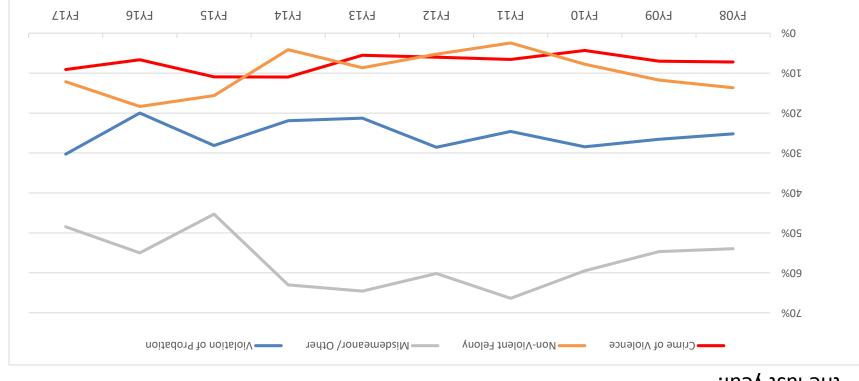
- Overall committed out-of-home population has declined 66.1% since FY08.
- DJS-Operated ADP increased 46.0%, and Private In-State has declined 70.0% since FY08.
- Out of State committed average population declined from the high of 10 youth in FY08, to just 2 in FY17.



Data Source: DJS ASSIST

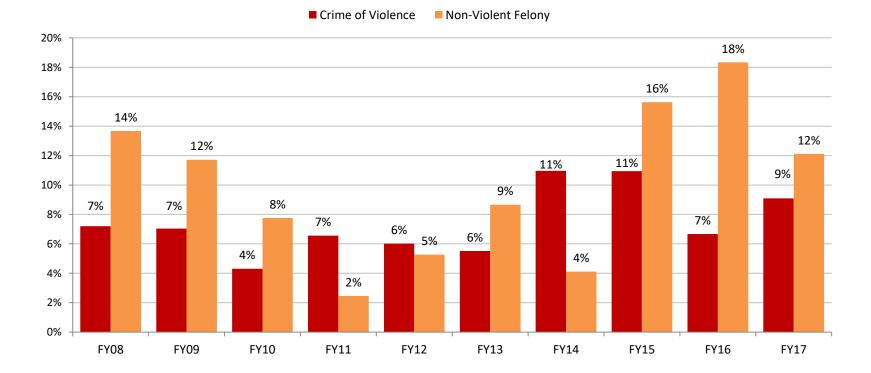
The Rate of Juveniles Committed for Low-Level Offenses Has Declined

- The proportion of new commitments for misdemeanor and non-violent felony offenses
- The proportion of new commitments for violations of probation has begin to increase in the last year.



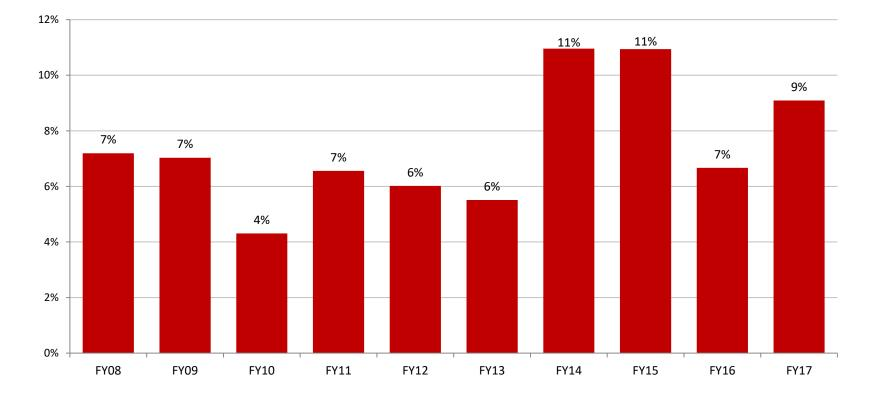
The Rate of Juveniles Committed for Crimes of Violence has Decreased in the Eastern Region

- Crimes of Violence make up a small proportion (9%) of new commitments in FY 2017.
- The rate of juveniles committed for Non-Violent Felonies has increased significantly since FY 2011.



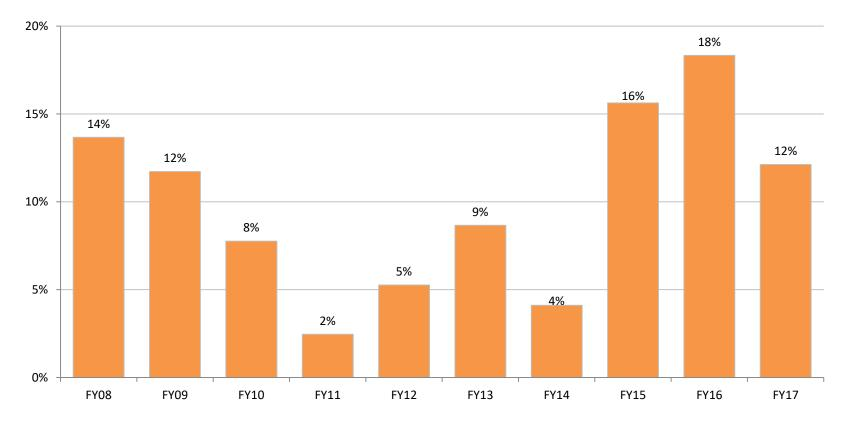
The Rate of Juveniles Committed for Crimes of Violence has Decreased in the Eastern Region

• Crimes of Violence make up a small proportion (9%) of new commitments in FY 2017 in the Eastern Region.



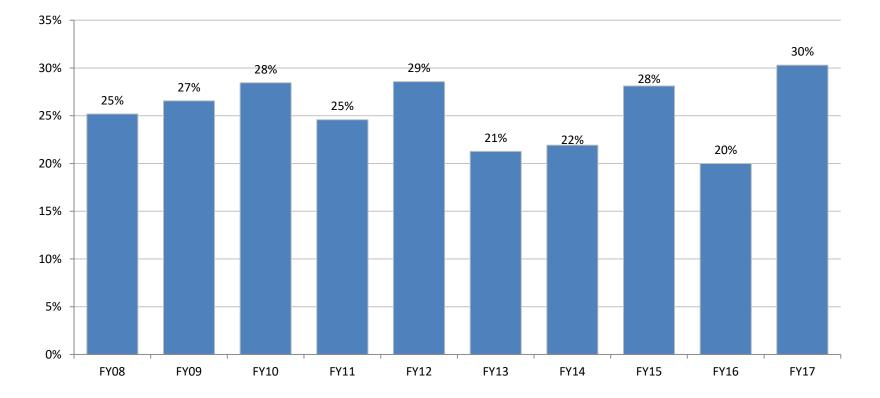
The Rate of Juveniles Committed for Non-Violent Felonies has Increased in Eastern Region

• The rate of juveniles committed for Non-Violent Felonies has increased 10 percentile points since FY 2011.



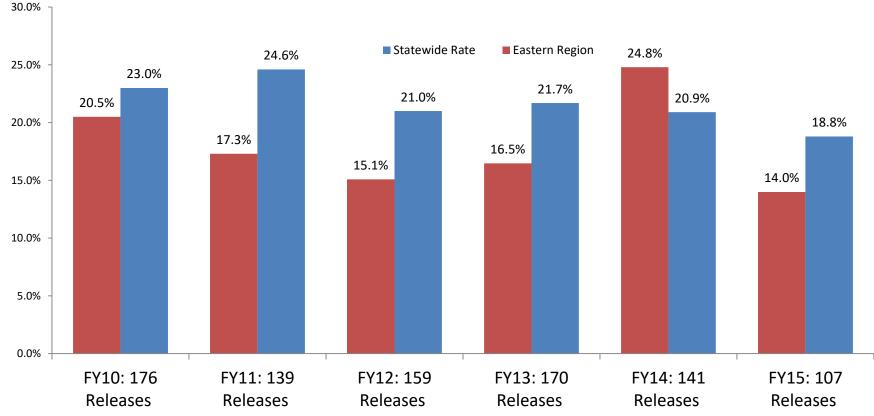
The Rate of Juveniles Committed for Violations of Probation has Increased in the Eastern Region

• The rate of new commitments for Violations of Probations increased 5% over ten years.



Recidivism Rates for Eastern Region DJS Committed Youth Have Significantly Declined in the Past Year

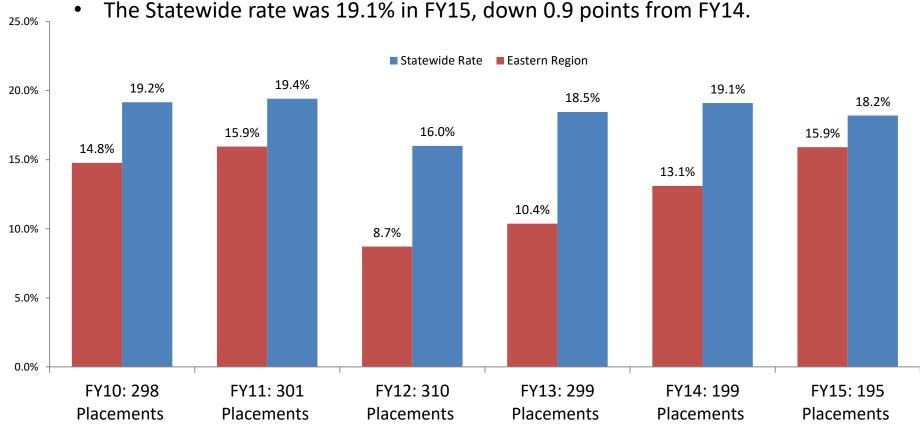
- 14.0% of Eastern Region youth released from committed placement in FY15 had a new offense within a year that resulted in a delinquent adjudication or criminal conviction, a significant decrease of 10.8 percentage points from FY14.
- The Statewide rate was 18.8% in FY15, down 2.1 percentage points from FY14.



Prepared by: Office of Research and Evaluation Data Source: DJS ASSIST, and CJIS for adult convictions

Recidivism Rates for Eastern Region DJS Probation Youth Have Increased in The Past Year

15.9% of Eastern Region youth placed on probation for the first time in FY15 had a ٠ new offense within a year that resulted in a delinguent adjudication or criminal conviction, an increase of 2.8 percentage points from FY14.



Prepared by: Office of Research and Evaluation Data Source: DJS ASSIST, and CJIS for adult convictions