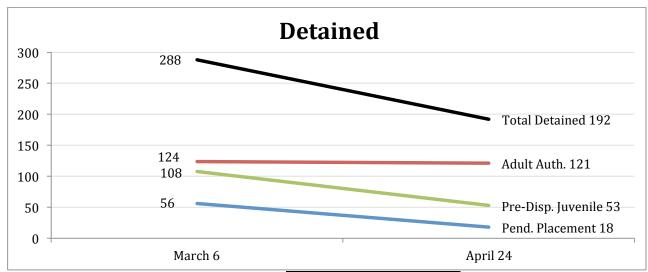
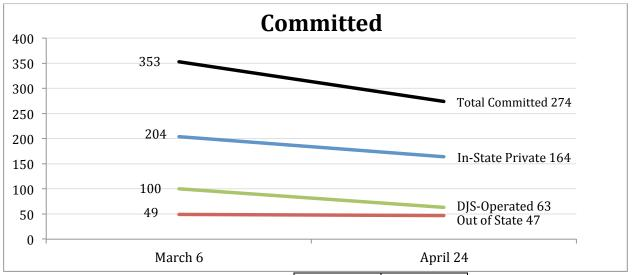


## Maryland DJS Population March 6 - April 24, 2020



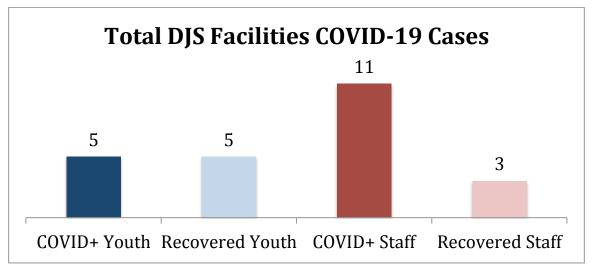
<b>Detained Population</b>	March 6	April 24
<b>Total Detained</b>	288	192
Pre-Disp. Juvenile	108	53
Pend. Placement	56	18
Adult Auth.	124	121



<b>Committed Population</b>	March 6	April 24
Total Committed	353	274
DJS-Operated	100	63
In-State Private	204	164
Out of State	49	47



## Maryland DJS Overall COVID19 Cases To Date, April 27, 2020



Note: recovered cases are part of total count. Recovered youth have been cleared by DJS medical to exit isolation. Recovered staff have been cleared by their doctor to return to work.

Facilities Summary	COVID+ Youth	Recovered Youth	COVID+ Staff	Recovered Staff	Accepting Admissions?
Total DJS Facilities COVID-19 Cases	5	5	11	3	NA
Baltimore City Juvenile Justice Center	2	2	5	1	N
Cheltenham Youth Detention Center*	1	1	0	0	Υ
Hickey School	0	0	0	0	Υ
Lower Eastern Shore Children's Center	1	1	3	2	N
Noyes Center	1	1	3	0	N
Waxter Center	0	0	0	0	Υ
Western Maryland Children's Center	0	0	0	0	Υ
Carter Center (at Lower Shore)	0	0	0	0	N
Backbone Youth Center	0	0	0	0	N
Greenridge Youth Center	0	0	0	0	N
Meadow Mountain Youth Center*	0	0	0	0	N
Savage (Served at Victor Cullen)	0	0	0	0	N
Victor Cullen Center	0	0	0	0	N

Note: recovered cases are part of total count. Youth are shown at current location. \*Youth at Cheltenham but originally diagnosed at Meadow Mountain

Source: DJS Office of Research and Evaluation



#### April 24, 2020 Census

Youth In Detention Programs		Juvenile Co	Adult Court	
<b>Detention Facility</b>	Total	Pre-Disposition	Pending Placement	Authorized
Alfred D. Noyes	16	4	1	11
Baltimore City Juvenile Justice Center	54	10	1	43
Charles Hickey School	41	15	5	21
Cheltenham	40	9	6	25
Lower Eastern Shore	3	0	1	2
Waxter	21	9	2	10
Western Maryland Children's Center	17	6	2	9
Statewide	192	53	18	121

**Detention By Offense Category** 

	Pre-D Juvenile		Pending Placement Juv	
Offense Category	Count	Percent	Count	Percent
Crime of Violence	25	47%	4	22%
Non-Violent Felony	13	25%	1	6%
Misdemeanor	13	25%	13	72%
Other	2	4%	0	0%

ViOP shown as original offense category

#### **Detention By Age**

Pre-D Juvenile Pending Placement Ju					
	Pre-L	Juvenne	Pending Placement Juv		
Age	Count	Percent	Count	Percent	
10	0	0%	0	0%	
11	0	0%	0	0%	
12	0	0%	0	0%	
13	4	8%	0	0%	
14	7	13%	2	11%	
15	12	23%	7	39%	
16	11	21%	3	17%	
17	13	25%	2	11%	
18-20	6	11%	4	22%	

#### **Detention By Race**

	Pre-D Juvenile Count Percent		Pending Place	ement Juv	
Race			Count	Percent	
Black	31	58%	13	72%	
White	13	25%	5	28%	
Hispanic/Latino	6	11%	0	0%	
Other	3	6%	0	0%	

## **Youth Count In Committed Programs**

DJS Facilities	Count
Backbone Youth Center Total	17
Group One	0
Group Two	5
Group Three	6
Cabin One	6
Cabin Two	0
Greenridge Youth Center Total	10
Unit One	4
Unit Two	0
Unit Three	0
Unit Four(MQ)	3
Unit Five	3
Meadow Mountain YC Total	9
Unit One	3
Unit Two	5
Unit Three	0
Unit Four	0
Unit Five	1
Savage Mountain YC*	5
Victor Cullen Center	17
Carter Young Women's*	5
Silver Oak Academy	26
In-State Contracted	138
Out of State Contracted	47
Total Committed	274

<sup>\*</sup>Note: Carter youth are housed at LESCC and Savage youth are housed at Victor Cullen due to temporary closings.
\*\*Youth counts for each unit/cabin under facility may or may not sum up to facility total because they were headcounts in mid night reported by facility staff.

# **Committed Offense Category**

Offense Category	Count	Percent
Crime of Violence	73	27%
Non-Violent Felony	63	23%
Misdemeanor	136	50%
Other	2	1%

ViOP shown as original offense category

# **Committed By Age**

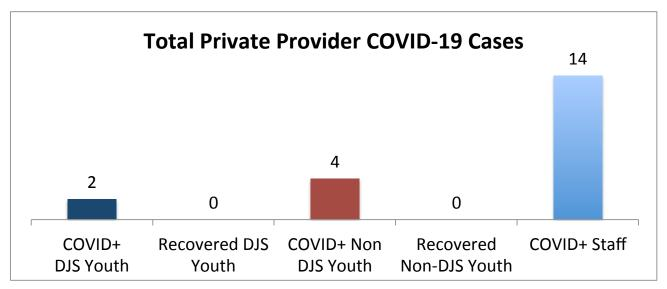
Age	Count	Percent
10	0	0%
11	0	0%
12	1	0%
13	5	2%
14	23	8%
15	38	14%
16	46	17%
17	79	29%
18-20	82	30%

### **Committed By Race**

Race	Count	Percent
Black	172	63%
White	68	25%
Hispanic/Latino	34	12%
Other	0	0%



#### Overall COVID19 Cases To Date, April 27, 2020



Note: recovered cases are part of total count. Recovered youth have been cleared by DJS medical to exit isolation. Recovered staff have been cleared by their doctor to return to work.

Facilities Summary*	COVID+ DJS Youth	Recovered DJS Youth	COVID+ Non DJS Youth	Recovered Non-DJS Youth	COVID+ Staff	Accepting Admissions?
Total Private Provider COVID-19 Cases	2	0	4	0	14	NA
Abraxas Academy	0	0	0	0	1	Υ
New Direction/the Right moves (CTC at Hickey)	1	0	0	0	1	N
Sandy Pines	0	0	0	0	3	Υ
Sheppard Pratt	1	0	4	0	5	N
The Board of Child Care Eastern Shore (Denton)	0	0	0	0	1	Υ
The Board of Child Care Main Campus (Baltimore County)	0	0	0	0	2	Y
The Jefferson School and Residential Treatment Center	0	0	0	0	1	N

Note: recovered cases are part of total count. Youth are shown at current location.

Source: DJS Office of Research and Evaluation

<sup>\*</sup>This list includes only those DJS Private Providers with COVID positive youth and does not represent all DJS Private Providers.