

#### **Green Ridge Youth Center (State-Operated)**

Superintendent: John Hare Staff Secure - Region 4

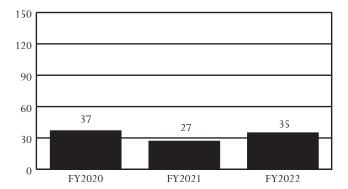
Capacity: 21 Males\* (Capacity increased from 18 to 21 on May 23, 2022.)

10700 Fifteen Mile Creek Road Flintstone, MD 21530 301-478-2930

Green Ridge is a treatment program for males ages 13-18. Programming includes STARR, the DJS behavioral motivation program, and a complete array of evidence-based and -informed treatment services. Case Management and Behavioral Health staff provide treatment programming as detailed in the Behavioral Health & Case Management Services section (see page 158-159). Services are delivered via a range of modalities that include individual, group, and family sessions. Family engagement in treatment planning is of paramount importance as is regular family interaction is encouraged through family visits, phone calls, special family day activities at the facility, and home visits to help youth successfully transition back to the community. JSEP provides educational services on a 12-month schedule, with six hours of daily instruction five days a week in English, mathematics, science, social studies, health and life skills. Additionally, JSEP offers development opportunities including OSHA certification and individualized programs to prepare youth for the GED exam.

\*Note: Capacity data reflected on these pages is based on the capacity of 18 because the facility operated at this level for the majority of the fiscal year.

### PLACEMENTS, FY 2020-2022



### PLACEMENTS BY DEMOGRAPHICS, FY 2020-2022

Demographics	FY2020	FY2021	FY2022
Race/Ethnicity			
Black	67.6%	66.7%	85.7%
White	21.6%	25.9%	5.7%
Hispanic/Other	10.8%	7.4%	8.6%
Sex			
Male	100.0%	100.0%	100.0%
Female	0.0%	0.0%	0.0%
Age			
11 and under	0.0%	0.0%	0.0%
12	0.0%	0.0%	0.0%
13	5.4%	3.7%	0.0%
14	16.2%	18.5%	14.3%
15	29.7%	44.4%	31.4%
16	35.1%	18.5%	42.9%
17	8.1%	7.4%	11.4%
18-20	5.4%	7.4%	0.0%
Total Placements	37	27	35

- Placement Trends:
  - Placements decreased 5.4% between FY 2020 and FY 2022 and increased 29.6% between FY 2021 and FY 2022.
- Residence (FY 2022):
  - 97.1% of placements were Maryland residents. The 1 from out of state was from Washington, D.C.
- MCASP Risk Level (FY 2022):
  - For the 100.0% of placements with a post-validation MCASP, 34.3% were Very High Risk, 48.6% were High Risk, 14.3% were Moderate Risk, and 2.9% were Low Risk.
- Offense Category (FY 2021-2022):
  - The percentage of Crimes of Violence decreased from 37.0% to 22.9%.
  - The percentage of Felonies decreased from 18.5% to 17.1%.
  - The percentage of Misdemeanors increased from 44.4% to 60.0%.
  - See the Terms and Concepts pages in the introduction section for an explanation of Crime of Violence, Felony, and Misdemeanor, as the definitions are helpful when examining offense severity.
- Average Daily Population: (ADP)
  - ADP decreased 12.0% between FY 2020 and FY 2022 and increased 42.7% between FY 2021 and FY 2022.
- Average Length of Stay (ALOS):
  - ALOS decreased 5.8% between FY 2020 and FY 2022 and increased 0.5% between FY 2021 and FY 2022.
- *Utilization Rate (FY 2021-FY 2022):* 
  - Green Ridge Youth Center's utilization rate increased from 50.6% in FY 2021 to 73.2% in FY 2022.

ASSIST is a live database; therefore, updates made subsequent to these data being run will not be included. Percentages may not add to 100% due to rounding. Data may not be comparable to previous Data Resource Guides due to methodology changes. VOPs are categorized by the original offense.



## PLACEMENTS BY OFFENSE<sup>+</sup>, FY 2021-2022

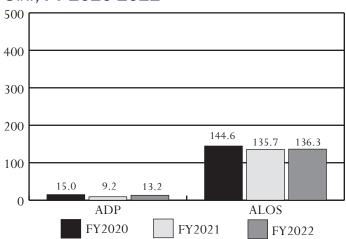
<b>Most Serious Offense</b>	EY2021	EY2022			
Offense Ty	ne ne	112022			
Arson	0.0%	0.0%			
Auto Theft/Unauth. Use	7.4%	0.0%			
Burglary/Break. & Enter	0.0%	2.9%			
Carjacking	25.9%	8.6%			
Cons. to Commit Offense	11.1%	0.0%			
Deadly Weapon	3.7%	0.0%			
Disturbing the Peace	0.0%	0.0%			
First Degree Assault	0.0%	8.6%			
Handgun Violation	7.4%	14.3%			
Malicious Destruction	3.7%	14.3%			
Manslaughter	0.0%	2.9%			
Motor Vehicle/Traffic	0.0%	0.0%			
Murder	0.0%	0.0%			
Narcotics Distribution	0.0%	5.7%			
Narcotics Possession	0.0%	2.9%			
Other/Missing <sup>1</sup>	0.0%	2.9%			
Resisting Arrest	0.0%	0.0%			
Robbery	11.1%	5.7%			
Second Degree Assault	11.1%	14.3%			
Sex Offense	0.0%	0.0%			
Theft Felony	3.7%	2.9%			
Theft Misdemeanor	11.1%	14.3%			
Trespassing	0.0%	0.0%			
Unspec. Misdemeanor	3.7%	0.0%			
Offense Category <sup>2</sup>					
Crime of Violence	37.0%	22.9%			
Felony	18.5%	17.1%			
- Person-to-Person	0.0%	5.7%			
- Property	11.1%	2.9%			
- Drugs	0.0%	5.7%			
- Unspecified	7.4%	2.9%			
Misdemeanor	44.4%	60.0%			
- Person-to-Person	22.2%	28.6%			
- Property	14.8%	28.6%			
- Drugs	0.0%	2.9%			
- Unspecified	7.4%	0.0%			
Ordinance Offenses	0.0%	0.0%			
Citations	0.0%	0.0%			
CINS	0.0%	0.0%			
Total Placements	27	35			

Percentages of offense type and offense category may not be compared to *Data Resource Guides* prior to FY 2019 due to new offense ranking methodology.

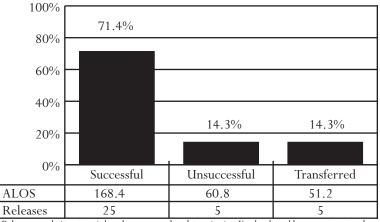
## PLACEMENTS BY REGION OF RESIDENCE, FY 2020-2022

Region	FY2020	FY2021	FY2022
Region 1	2.7%	7.4%	22.9%
Region 2	8.1%	0.0%	0.0%
Region 3	10.8%	14.8%	11.4%
Region 4	13.5%	7.4%	17.1%
Region 5	10.8%	3.7%	8.6%
Region 6	16.2%	7.4%	5.7%
Region 7	13.5%	7.4%	8.6%
Region 8	21.6%	51.9%	22.9%
Out-of-State	2.7%	0.0%	2.9%
Total Placements	37	27	35

# Average Daily Population and Average Length of Stay, FY 2020-2022



#### Releases by Completion Status\*, FY 2022



<sup>\*</sup>Release completion status is based on case worker determination. Youth released home or to a step-down program are included as successful, and youth transferred to another program are included as transferred.

ASSIST is a live database; therefore, updates made subsequent to these data being run will not be included. Percentages may not add to 100% due to rounding. Data may not be comparable to previous Data Resource Guides due to methodology changes. VOPs are categorized by the original offense.

<sup>&</sup>lt;sup>1</sup> Includes: Affray, BB Gun/Pellet Gun, Child Abuse, Cruelty to Animals, Fraud, Life-Threatening Injury by Motor Vehicle or Vessel, Reckless Endangerment, Telephone Misuse, and Unspecified Felony.

<sup>&</sup>lt;sup>2</sup> See Appendices K and O for COV and other offense classifications.